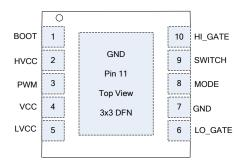
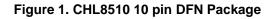


FEATURES

- Drives both high-side and low-side MOSFETs in a synchronous buck configuration
- Large drivers designed to drive 6nF server class FETs
 - \circ $\,$ Low side driver 4A source / 6A sink
 - \circ High side driver 3A source / 4A sink
 - Transitions times & Propagation delays < 20ns
- Independent variable gate voltage for both high and low side drivers from 4.5V to 13.2V
 - $\circ \quad \text{Improves efficiency} \quad$
 - o Compatible with CHiL controller VGD feature
- Integrated bootstrap diode
 - Reduces external component count
- Capable of high switching frequencies from 200kHz up to 1MHz
- Configurable PWM modes of operation
 - CHiL Active Tri-Level (ATL), disables both MOSFETs in 30ns with no hold-off time
 - o Generic tristate PWM with hold-off
- Adaptive non-overlap protection minimizes diode conduction time
- Input supply under voltage protection
- Thermally enhanced 10 pin DFN package
- Lead free RoHS compliant package, MSL level 1





DESCRIPTION

The CHL8510 MOSFET is a high efficiency gate driver which can switch both high-side and low-side N-channel external MOSFETs in a synchronous buck converter. It is intended for use with CHiL Digital PWM controllers to provide a total voltage regulator (VR) solution for today's advanced computing applications.

The CHL8510 low side driver is capable of rapidly switching large MOSFETs with low R_{dson} and large input capacitance used in high efficiency designs.

The CHL8510 features individual control of both the highand low-side gate drive voltages from 4.5V to 13.2V. This enables the optimization of switching and conduction losses in the external MOSFETs. When used with CHiL's proprietary Variable Gate Drive (VGD) technology, a significant improvement in efficiency is observed across the entire load range.

The CHL8510 can be configured to drive both the high and low side switches from the unique CHiL fast Active Tri-Level (ATL) PWM signal or a generic tri-state PWM mode. The CHiL ATL mode allows the controller to disable the high and low side FETS in less than 30ns without the need for a dedicated disable pin. This improves VR transient performance, especially during load release.

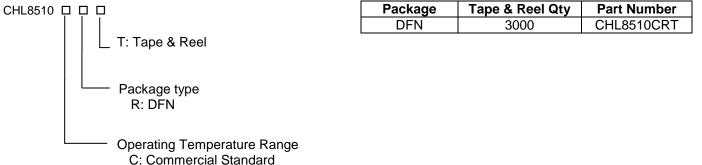
The integrated boot diode reduces external component count. The CHL8510 also features an adaptive non-overlap control for shoot-through protection. This prevents cross conduction of both high-side and low-side MOSFETs and minimizes body diode conduction time to provide best in class efficiency.

APPLICATIONS

- Multiphase synchronous buck converter for Server and desktop computers using Intel® and AMD® VR solutions
- High efficiency and compact VRM
- High current DC/DC Converters

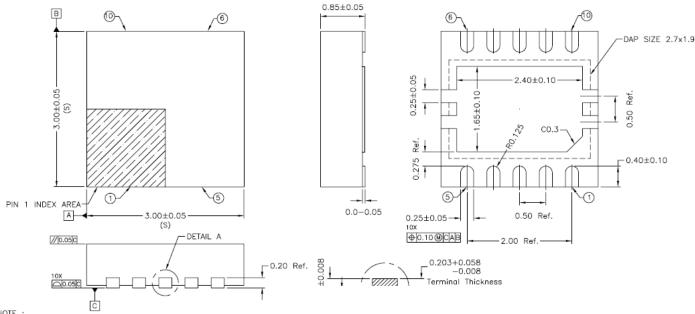


ORDERING INFORMATION



PACKAGE INFORMATION

10 pin DFN package



NOTE :

- 1. ALL DIMENSION ARE IN mm. ANGLES IN DEGREES.
- 2. COPLANARITY APPLIES TO THE EXPOSED PAD AS WELL AS THE TERMINALS.
- COPLANARITY SHALL NOT EXCEED 0.05 mm. 3. WARPAGE SHALL NOT EXCEED 0.05 mm.
- 4. PACKAGE LENGTH / PACKAGE WIDTH ARE CONSIDERED AS SPECIAL CHARACTERISTIC.(S)

5. REFER JEDEC MO-229.